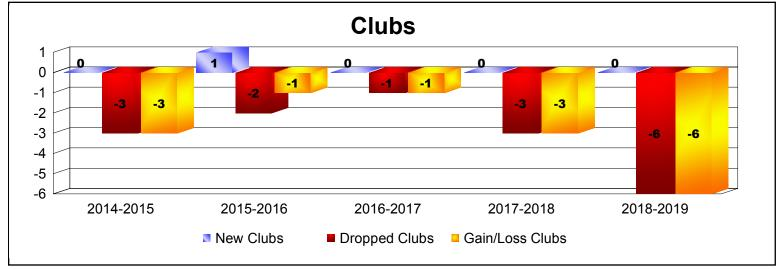
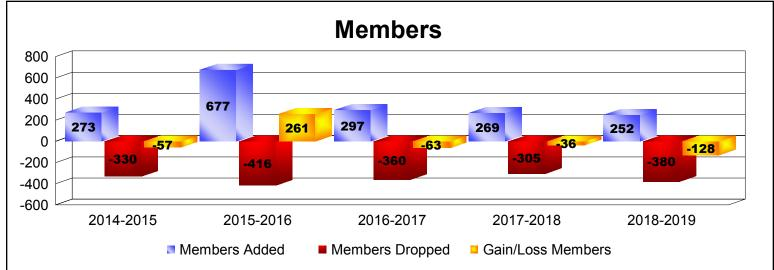
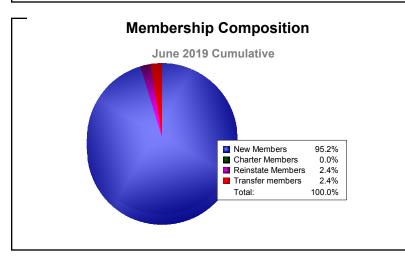
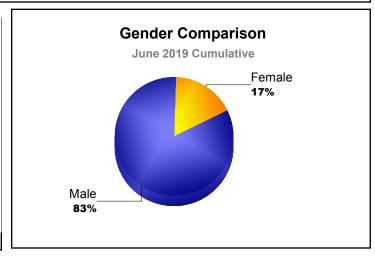
District 336 C
As of June 2019 Cumulative

Year	New Clubs	Dropped Clubs	Gain/ Loss Clubs	New Members	Charter Members	Reinstate Members	Transfer Members	Total Member Added	Total Members Dropped	Gain/ Loss Members
2014-2015	0	-3	-3	232	0	2	39	273	-330	-57
2015-2016	1	-2	-1	624	22	3	28	677	-416	261
2016-2017	0	-1	-1	274	4	18	1	297	-360	-63
2017-2018	0	-3	-3	259	0	2	8	269	-305	-36
2018-2019	0	-6	-6	240	0	6	6	252	-380	-128
Average	0	-3	-3	326	5	6	16	354	-358	-5









MBR0065 Page 1 of 1 10/3/2019 3:09:10PM